


THE NEW BMW 4 SERIES COUPÉ.





YOUR BMW BROCHURES APP.

DOWNLOAD NOW THE BMW BROCHURES APP FROM YOUR APP STORE AND DISCOVER DRIVING PLEASURE!





INNOVATION AND TECHNOLOGY.



18 Powertrain and suspension



20 Driver assistance **21** Safety



22 Connectivity and infotainment **23** Comfort and functionality


EQUIPMENT.



24 Models and Lines



32 Additional equipment



36 Exterior colours




38 Interior colours



40 Wheels and tyres



41 Original BMW Accessories



42 Technical data







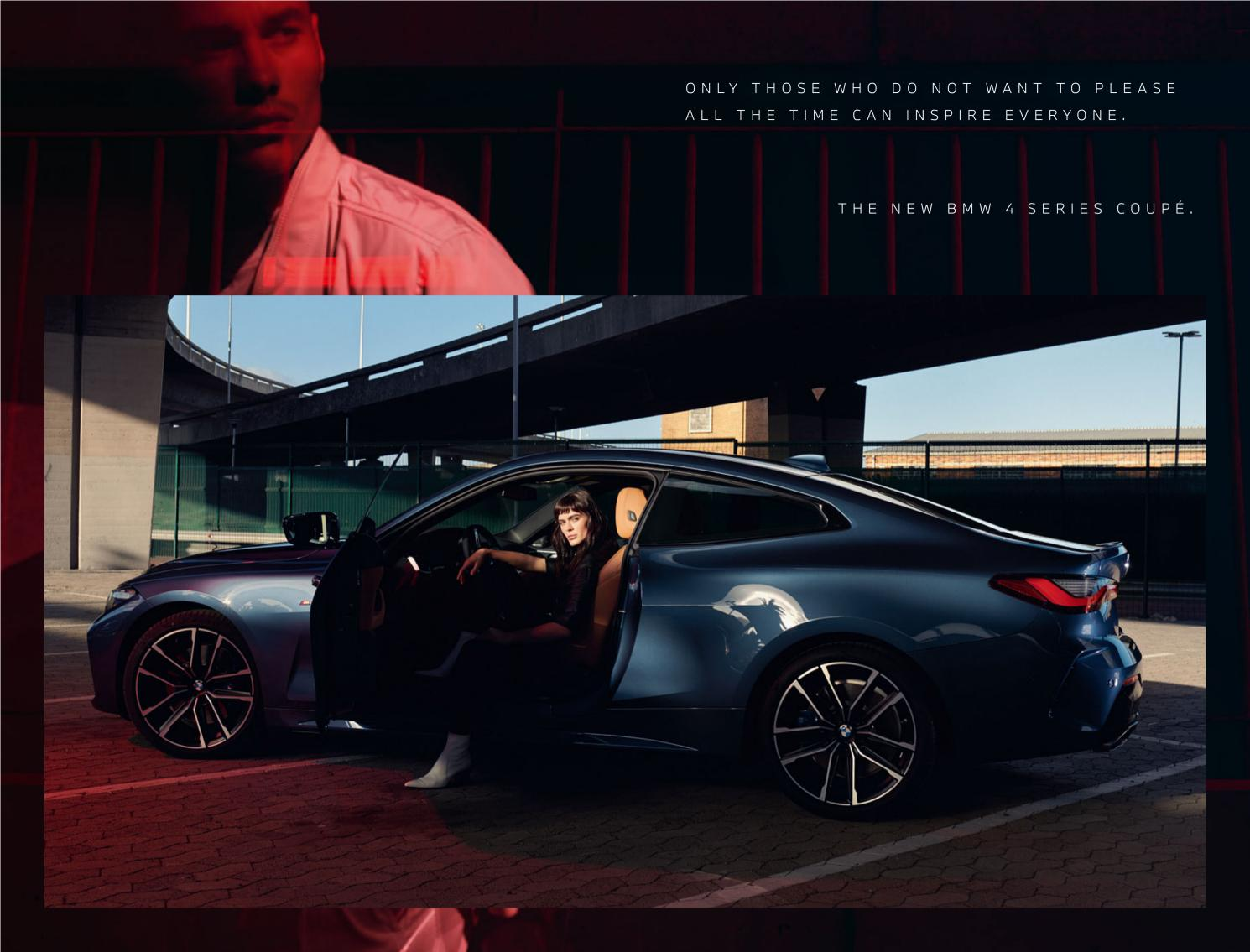


IMITATION IS INEVITABLE.











ENGINE HIGHLIGHTS OF THE NEW BMW 4 SERIES COUPÉ.

M440i xDrive⁵ with mild hybrid technology BMW TwinPower Turbo 6-cylinder petrol engine with 275 kW (374 hp) and 500 Nm torque (plus 8 kW (11 hp) with mild hybrid technology) Acceleration 0-100 km/h: 4.5 s Top speed: 250 km/h¹ Combined fuel consumption²: 6.8–7.1 l/100 km) Combined CO₂ emissions²: 155–163 g/km

BMW TwinPower Turbo 4-cylinder petrol engine with 190 kW (258 hp) and 400 Nm torque Acceleration 0-100 km/h: 5.8 s Top speed: 250 km/h¹ Combined fuel consumption²: 5.7–6.1 l/100 km) Combined CO₂ emissions²: 131–141 g/km

- For added traction, driving dynamics and safety, the BMW xDrive all-wheel drive system* provides variable drive power distribution to the front and rear axles.
- ☐ The **variable sport steering*** including Servotronic continuously adjusts the steering effort required and steering force depending on the current speed and on the angle of the steering wheel.

level equipment in Germany, and the ranges account for differences according to the

- ☐ The **Adaptive M suspension** with variable shock absorber adjustment offers the choice between comfortable and sporty suspension design.
- ☐ The **M sport differential*** optimises traction and driving stability when driving dynamically or on different road surfaces.

$^{\rm 2}$ The data for fuel consumption, ${\rm CO_2}$ emissions and energy consumption are determined in accordance with the measurements processes as defined by European Regulation (EU) 2007/715 in the applicable version. Data refer to a vehicle with base-

selected wheel and tyre size and the optional equipment and may change during the configuration process. Figures have been determined on the basis of the new WLTP test cycle and have been converted back into NEDC figures for comparability. [For these vehicles, values other than those specified here may apply for the assessment of taxes and other vehicle-related charges that are (also) based on CO_2 emissions.]

M SPORT BRAKES

☐ The M Sport brake^{3, *} has four-piston fixed calipers at the front and singlepiston floating calipers at the rear in Blue metallic with the M logo and features larger brake discs to ensure an outstanding braking performance. Adapted to the vehicle's very high dynamic potential, it also allows an exceptional athletic driving style and excellent braking on wet surfaces.

STANDARD SUSPENSION

■ The Standard suspension offers a high level of precision, agility and suspension comfort. This is made possible by a double-joint spring-strut front axle made of aluminium and an elaborately designed five-arm rear axle, along with the highly meticulous finetuning of all components.

MILD HYBRID TECHNOLOGY

☐ Mild hybrid technology* saves fuel by recovering braking energy and supports the combustion engine during acceleration.

STEPTRONIC SPORT TRANSMISSION

☐ The 8-speed Steptronic Sport transmission* offers incredibly sporty gear changes. Whether automatic or manual using gearshift paddles or selector lever.

M TECHNOLOGY PACKAGE

☐ The M Technology package⁴ includes an optimised cooling package and a reinforced M Sport brake, so that optimal performance is ensured, even in sporting use.

M SPORT SUSPENSION

☐ M Sport suspension is notable for a more dynamic suspension with tighter damper settings.



- ³ Only available for M440i xDrive and M Sport package.
- Only available for M440i xDrive.
 This engine version is not available in all countries. For further information, please contact your local BMW Partner.
- * The availability of some equipment features and functions depends on engine variants or additional options. The market and production availability may vary. You can find detailed information about terms, standard and optional equipment at **www.bmw.com** or at your BMW Partner.

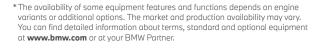
□ Optional equipment

- □ **Driving Assistant Professional**^{1,*} offers optimum comfort and safety during critical or monotonous traffic situations. Apart from the contents of the Driving Assistant, it also includes Steering and Lane Control Assistant with extended functions, Lane Change and Emergency Stop Assistant and Lane Keeping Assistant with active side collision protection.
- □ Active Cruise Control with Stop&Go function maintains within a speed range of 30 to 160 km/h a pre-defined distance from the vehicle ahead, including stopping and restarting in stop-and-go traffic. Speed Limit Assist allows the takeover of speed limits in the cruise control. The front collision warning with brake intervention reacts to stationary vehicles, pedestrians
- ☐ The Steering and Lane Control Assistant with extended **functions*** can be activated to support you in monotonous traffic situations. It helps you to keep the vehicle in the centre of its lane, assists you in narrow places and, with active route guidance, makes navigation on motorways easier.

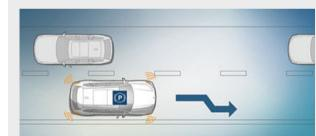
- □ **Parking Assistant Plus^{2,*}** makes parking and manoeuvring the vehicle easier. It features among others the Surround View system including Top View, Panorama View, Remote 3D View, as well as a lateral parking aid, the emergency braking function Active Park Distance Control, Parking Assistant with longitudinal and lateral guidance and Reversing Assistant.
- ☐ The **Reversing Assistant*** stores the last 50 m of the driven path in forward travel up to 35 km/h, so that it can be retracted if required. You are relieved of the steering work and can concentrate on monitoring the vehicle environment.
- ☐ The **Assisted Driving View*** provides real-time information on the vehicle surroundings collected by various assistance systems. Thanks to an animated 3D display in the instrument cluster, you can clearly see how your vehicle perceives the current traffic situation and thus understand how the systems work.



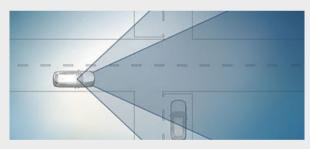
- Function may be limited in darkness, fog or bright glare.
- ² The driver is responsible for constantly monitoring the automated parking procedure in accordance with local road laws.








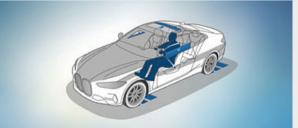
□ In the event of a medical emergency, the **Emergency Stop** □ The **junction warning*** with brake intervention detects **Assistant*** can drive the vehicle for a short period of time and bring it to a standstill.



traffic lights, traffic signs and vehicles crossing and helps to avoid accidents.



☐ The Adaptive **BMW Laserlight*** extends the maximum illumination range in high-beam mode to up to 550 m.



☐ The preventive occupant protection **Active Protection*** takes precautions in critical situations.

So connected, you're free.

Indeed In

BMW LIVE COCKPIT PROFESSIONAL

□ BMW Live Cockpit Professional* includes two high-quality displays consisting of a 10.25" Control Display and a fully digital 12.3" instrument display.

SMARTPHONE INTEGRATION

□ With smartphone integration¹, your vehicle supports Apple CarPlay and Android Auto. This way, you can access your usual apps in the vehicle.

CONNECTED PACKAGE PROFESSIONAL

□ Prepared for everything: with the Connected Package Professional*, you can secure the most important services from BMW ConnectedDrive.

REAL TIME TRAFFIC INFORMATION BMW DIGIT

□ From traffic jams to roadworks. Real Time Traffic Information* will find you the quickest and best way to your destination.

BMW INTELLIGENT PERSONAL ASSISTANT

u "Hey BMW. Who are you?" The BMW Intelligent Personal Assistant* is the soul of your BMW. It knows you and supports you in many situations.

BMW DIGITAL KEY

☐ Your vehicle key? No need for that anymore. The Digital Key².* exists on your smartphone, and you can share it with friends.

Smartphone integration is permanently available in the vehicle. It includes Apple CarPlay and Android Auto. Android Auto linking is only possible in conjunction with a BMW Live Cockpit. Due to possible future technical developments (e.g. of mobile phones), the usability of the Apple CarPlay or Google Android Auto service cannot be guaranteed permanently. CarPlay is a trademark of Apple Inc. Android Auto is a trademark of Google LLC.

COMFORT AND FUNCTIONALITY.

■ Standard equipment □ Optional equipment

■ The **Sport seats** for driver and front passenger provide optimum lateral support with their raised side bolsters and manually adjustable thigh support. The fore-and-aft position and seat angle can be manually adjusted.

□ Even before the engine has reached its running temperature, the **seat heating for driver and front passenger** provides pleasant warmth, adjustable in three levels. The heat elements warm the surface of the seat, the side bolsters, and the entire contact surface of the backrest.

 \Box The **Comfort Access** makes it possible to open all of the vehicle doors and the luggage compartment, without using the key. When approaching, the welcome greeting is activated even before the doors unlock automatically. You can additionally set up a BMW Digital Key on an iPhone – if compatible – or use the Key Card for accessing and starting the vehicle.

□ **Automatic tailgate operation** allows the convenient opening and closing of the tailgate by simply pressing the button located in easy reach in the door panelling or on the vehicle key. The tailgate can also be opened in the conventional manner, using the outside handle, and closed pressing a button on the inside of the tailgate.

☐ In warm weather, the front **active seat ventilation*** provides a cool and pleasant seat temperature, resulting in a more comfortable driving experience. Air vents in the seat surfaces and backrests blow air through the perforated seat covers. The intensity of the airflow is selected from three available settings.

☐ The **Automatic air conditioning** with 3-zone control and automatic temperature control features separate controls for you and your front passenger, as well as for the passengers in the rear. It also includes Automatic Air Recirculation (AAR), a micro active carbon filter, a fog and solar sensor, as well as rear air vents with a digital display.



^{*}The availability of some equipment features and functions depends on engine variants or additional options. The market and production availability may vary. You can find detailed information about terms, standard and optional equipment at www.bmw.com or at your BMW Partner.

² Prerequisite is a BMW ConnectedDrive account and a compatible smartphone. For customers with a non-compatible smartphone, a high-quality Key Card is provided. More information about the BMW Digital Key, e.g. regarding the compatibility of your smartphone, is available at www.bmw.com/digitalkey

■ Standard equipment □ Optional equipment





■ The black Sport leather steering wheel with four spokes features a Pearl Chrome decorative trim. A thick rim and contoured thumb rests provide an exceptionally pleasant, high-grip feel.

Selected base model equipment features:

- 17" light alloy wheels V-spoke style 778
- Cloth/Sensatec combination
- Interior trim finishers Black high-gloss
- \blacksquare BMW Live Cockpit, 8.8" Control Display with touch function, analogue instrument cluster with 5.7" display
- Sport leather steering wheel
- Multifunction buttons on the steering wheel
- Automatic air conditioning
- Standard seat for driver and front passenger
 Floor mats in velour
- Floor mats in velour
- Steptronic transmission
- LED headlights





■ The Sport seats for driver and front passenger provide optimum lateral support with their raised side bolsters and manually adjustable thigh support. The fore-and-aft position and seat angle can be manually adjusted.



 \Box 18" light alloy wheels V-spoke style 780 Bicolour Orbit Grey, gloss-lathed, wheel size 7.5J x 18 with 225/45 R18 tyres.



 \Box 18" light alloy wheels Double-spoke style 782 Bicolour Jet Black uni, gloss-lathed,wheel size 7.5J \times 18 with 225/45 R18 tyres.

The availability of some equipment features and functions depends on engine variants or additional options. The market and production availability may vary. You can find detailed information about terms, standard and optional equipment at **www.bmw.com** or at your BMW Partner.

■ Standard equipment □ Optional equipment





■ The M Leather steering wheel including multifunction buttons. an M badge and an integrated driver-side airbag is featured in three-spoke design. With a steering wheel rim in leather 'Walknappa' Black with black stitching and contoured thumb rests, it provides a direct, athletic steering experience.

M Sport package exterior equipment:

- M Aerodynamics package with front apron, side sills and rear apron in body colour with two-piece diffuser insert in Dark Shadow metallic and black high-gloss
- 18" M light alloy wheels Double-spoke style 848 M Bicolour Jet Black with mixed tyres; other wheels available
- ☐ M Sport brake with brake calipers in Dark Blue metallic and M designation, alternatively with brake calipers in Red high-gloss
- M Sport suspension incl. Variable sport steering; other suspensions available
- BMW Individual high-gloss Shadow Line, alternatively BMW Individual Exterior Line Aluminium satinised
- M designation on the sides
- □ Exterior mirror caps in body colour, alternatively in Black high-gloss*
- Roof trim strip in body colour
- □ Tailpipe trims in Chrome high-gloss, alternatively in Black high-gloss*
- □ Exclusive Portimao Blue metallic exterior colour; other exterior colours available


M Sport package interior equipment:

- M door sill finishers
- M driver footrest and M pedals
- Front floor mats with exclusive M designation
- Sport seats for the driver and front passenger in Alcantara/Sensatec combination with perforation and Blue contrast stitching; other upholsteries available
- M Leather steering wheel
- Vehicle key with exclusive M designation
- BMW Individual headliner anthracite
- Instrument cluster with M specific display ■ Interior trim finishers in Aluminium Tetragon, other trims available





☐ The multi-adjustable M Sport seats* with bucket seat character and partly integrated headrest provide excellent lateral support for you and your front passenger. In addition, the backrest width can be individually adjusted. Their special design with black M logo highlights the vehicle's athletic capabilities.



■ 18" M light alloy wheels Double-spoke style 848 M Bicolour Jet Black with mixed tyres, gloss-lathed, wheel size front 7.5J x 18 with 225/45 R18 tyres, wheel size rear $8.5J \times 18$ with 255/40 R18 tyres.



□ 19" M light alloy wheels Double-spoke style 797 M Bicolour Jet Black matt with mixed tyres and run-flat tyres, gloss-lathed, wheel size front 8J x 19 with 225/40 R19 tyres, wheel size rear $8.5J \times 19$ with 255/35 R19 tyres.



□ BMW Individual headliner anthracite: Headliner, parcel shelf and trims on the roof pillars feature Anthracite cloth.

BMW M440i xDRIVE COUPÉ.

You will feel, hear and see the difference: The new BMW M440i xDrive Coupé boasts a 275 kW (374 hp) BMW TwinPower Turbo 6-cylinder petrol engine. The specifically tuned M Sport suspension as well as the sensitive Variable sport steering guarantee absolute control thanks to a particularly precise steering and cornering performance. The design also sets highlights in terms of dynamics: From the vertical BMW kidney grille with mesh design to the double-flanged toilpipes, from the M leather steering wheel to the ergonomic Sport seats, numerous details add to the powerful character and spread a true racing feeling in everyday life.

■ Standard equipment □ Optional equipment







■ The M rear spoiler emphasises the vehicle's athletic silhouette and reduces unwanted aerodynamic uplift.



■ Aerodynamic components ensure an even sportier appearance. The M Aerodynamics package consists of a front and rear apron as well as the side skirts. The insert in the rear bumper panel is finished in black high-gloss.



■ The model designation of the new BMW M440i xDrive can be found on the right side of the tailgate and is designed in Cerium Grey.



☐ The all-digital instrument cluster creates an adrenaline-loaded ambience in the cockpit with its exclusive "M440i" model designation, which is further enhanced by the compact M leather steering wheel with gearshift paddles.

BMW INDIVIDUAL.

THE EXPRESSION OF PERSONALITY.



The sporting and elegant character of the new BMW 4 Series Coupé is impressively underlined by the BMW Individual Dravite Grey metallic paint finish. The refinement of the dark grey basic colour with yellow Xirallic pigments creates a unique effect that is particularly visible in intense sunlight.



Only selected and flawless premium leather is used for the BMW Individual full leather trim 'Merino' Fiona Red/Black. An elaborate natural tanning process brings out the voluminous, breathable and durable character exceptionally well.



The interior trim finishers in BMW Individual fine-wood trim 'Fineline' black with silver effect open-pored round out the interior with their modern and particularly elegant look.

If someone decides, then you: BMW Individual offers you all the options to customise the new BMW 4 Series Coupé according to your wishes, with the degree of customisation entirely up to you. Add your personal driving experience to the typical BMW driving pleasure. Choose what suits you the most from particularly high-quality equipment options: exclusive BMW Individual paint finishes that show style and confidence. Soft, voluminous leather trims and interior trim finishers made of fine woods, which turn the interior into your personal comfort zone. Or go your very own way, only following your ideas – BMW Individual ensures that they become an automotive reality.



a In laser high-beam mode, the Adaptive BMW Laserlight* illuminates a range of up to 550 m, nearly twice as far as that of conventional headlights. Better visibility in the dark significantly increases safety. Blue accents and the lettering "BMW Laser" in the headlight also underline the technological standards and the sportiness of the vehicle.



□ The BMW Individual lights Shadow Line* include a black finish of all chrome elements in the headlights, creating an unmistakable design.



 \square The M Carbon exterior package¹ underlines the athletic demands of the vehicle. Side spoiler elements in the front bumper and exterior mirror caps are made of carbon-fibre reinforced plastic (CFRP). The package is rounded off by a diffuser insert at the rear and a rear spoiler in specific geometry.



□ The mirror caps are painted in Black* high-gloss instead of the body colour. They emphasise the vehicle's athletic look and create an individual appearance.



□ BMW Individual high-gloss Shadow Line includes numerous equipment details in Black high-gloss. These include the window recess cover, the window surrounds, the exterior mirror frame, the mirror triangle and blade.



☐ The M seat belts¹ with belt tensioner and belt force limiter boast an exquisite stitched highlight in the classic M colours.



□ Optional equipment

■ Standard equipment

□ The M Sport brake has four-piston fixed calipers at the front and single-piston floating calipers at the rear in Red high-gloss¹* with M lettering and features larger brake discs to ensure an outstanding braking performance. Adapted to the vehicle's very high dynamic potential, it also allows an exceptional athletic driving style and excellent braking on wet surfaces.



☐ The BMW Live Cockpit Plus with navigation function includes an instrument panel with a 5.1" instrument cluster, a high-resolution 8.8" touch-enabled Control Display and the iDrive Touch Controller on the centre console. The BMW Operating System 7 can also be operated via the iDrive Controller.



 $\mbox{\sc d}$ The M Leather steering wheel including multifunction buttons, an M badge and an integrated driver-side airbag is featured in three-spoke design. With a steering wheel rim in leather 'Walknappa' Black with black stitching and contoured thumb rests, it provides a direct, athletic steering experience.



 \square The glass sunroof with slide and lift function, including an electric sliding interior roof, anti-trap protection, as well as comfort opening and closing, allows the airflow to be individually regulated to create a pleasant interior climate. The integrated wind deflector prevents draughts from developing in the interior and ensures a lower level of wind noise.



 \square Ambient light, including Ambient contour lighting in the doors, creates a relaxed, cosy lighting atmosphere in the interior. The eleven dimmable lighting designs also include a dynamic function in four applications. The Welcome Light Carpet illuminates the area in front of the vehicle doors when entering and exiting.

^{*}The availability of some equipment features and functions depends on engine variants or additional options. The market and production availability may vary. You can find detailed information about terms, standard and optional equipment at www.bmw.com or at your BMW Partner.

□ The large full-colou



☐ The large full-colour

BMW Head-Up Display^{i,*}

projects information relevant to
the journey directly into your field
of vision, thereby allowing you
to fully concentrate on driving.
Information such as the current
speed, navigation directions,
Speed Limit Info including noovertaking indicator, along with
telephone and entertainment
lists are displayed, depending
on the equipment.



□ The safety package Driving Assistant^{2,*} includes the camera-based systems front collision warning with braking function, Speed Limit Assist incl. Speed Limit Info with no-overtaking indicator and pre-warning as well as Lane Departure Warning. Additionally, the radar-based equipment includes rear crossing traffic warning, Lane Change Warning and rear collision warning.



 \square BMW Maps – Connected Navigation* impresses with high accuracy of the predicted arrival time, extremely fast route calculation and simplified destination entry. This is possible through free text input. The cloud-based dynamic route calculation immediately adapts the route recommendation to any changes in the traffic situation.



□ The tonally outstanding Harman Kardon surround sound system features a 464 W digital amplifier, nine channels and 16 speakers. Its sophisticated sound perfectly fills the interior space. Vehicle-specific, speed-dependent equalising precisely compensates for any background driving noise.



□ Do you want your BMW to be up to date with the latest software? With Remote Software Upgrade*, your BMW will always be up to date. Upgrades are installed over the air, just as they are for your smartphone. In this way, other functions in your vehicle can also be activated.



² Function may be limited in darkness, fog or bright glare.

 3 Supports inductive charging for Qi-compatible mobile phones. Special charging cases are available from Original BMW Accessories for selected smartphones that do not support the QI standard for inductive charging.



□ Telephony with wireless charging³ incorporates a wireless charging dock and a second microphone for a better hands-free voice quality for you and your front passenger. A roof aerial connection improves mobile reception. Two mobile telephones and an audio player can be connected simultaneously via Bluetooth. Also included is the technical capacity for a Wi-Fi hotspot.



□ Optional equipment

■ Standard equipment

 \square Contactless opening and closing of the tailgate* is part of the Comfort access system. In situations where the user's hands are full, all that's necessary is a targeted motion of the foot under the rear bumper and the process is carried out conveniently and automatically. They just need to be carrying the vehicle key with them.



□ The Parking Assistant^{4,*} parks the vehicle independently in cross and longitudinal parking spaces as well as out of longitudinal parking spaces. It is accessed via the parking button or by engaging reverse gear. All steering, driving and braking processes are taken over by the system, you only have to monitor the parking process.



□ Surround View* includes the camera-based functions Top View, Panorama View and 3D View. Cameras at the front, at the rear and in the exterior mirrors allow a 360° view to be shown on the Control Display, as well as an overhead view. Panorama View makes it easier to approach intersections and driveways with low visibility.



☐ With BMW Gesture Control*, certain functions can be operated by means of defined hand movements. For certain operations the system will for example recognise gestures such as 'swiping' or 'pointing' for accepting or rejecting an incoming call, or circular motions of the index finger to adjust volume.



☐ The Adaptive M suspension can be electrically adjusted at any time to suit the road and driving conditions. You can also adjust the suspension characteristics via the Driving Experience Control to enable your preferred driving style at the time – from comfortable to extremely athletic with markedly agile handling.

in accordance with local road laws.

*The availability of some equipment features and functions depends on engine variants or additional options. The market and production availability may vary.

You can find detailed information about terms, standard and optional equipment


at **www.bmw.com** or at your BMW Partner. Some ConnectedDrive Services may differ between countries. Please consult your local BMW partner for more information.

⁴ The driver is responsible for constantly monitoring the automated parking procedure

EXTERIOR COLOURS. Equipment 36 | 37

Discover even more with the new BMW Brochures app. Available now, for your smartphone and tablet.


■ Standard equipment □ Optional equipment



BMW INDIVIDUAL







□ BMW Individual C3Z Tanzanite Blue metallic²



□ BMW Individual special paintwork Frozen Portimao Blue metallic^{2, 5}



□ BMW Individual special paintwork Frozen Deep Grey metallic^{2, 5}



□ BMW Individual C36 Dravite Grey metallic²

[Colour samples] These colour samples are intended as an initial guide to the colours and materials available for your BMW. However, experience has shown that printed versions of paint, upholstery and interior trim colours cannot in all cases faithfully reproduce the appearance of the original colour. Please discuss your preferred colour choices with your BMW partner or dealership. There you can also see original samples and be assisted with special requests.

The availability of some equipment features and functions depends on engine variants or additional options. The market and production availability may vary. You can find detailed information about terms, standard and optional equipment at **www.bmw.com** or at your BMW Partner.


Available as standard for M440i xDrive and M Sport package.

² Also optionally available for M440i xDrive and M Sport package. ³ Exclusively available for M440i xDrive and M Sport package. ⁴ Available from 11/20.

INTERIOR COLOURS.

Discover even more with the new BMW Brochures app. Available now, for your smartphone and tablet.

■ Standard equipment □ Optional equipment



¹ Available from 03/21.

^{*}The availability of some equipment features and functions depends on engine variants or additional options. The market and production availability may vary. You can find detailed information about terms, standard and optional equipment at www.bmw.com or at your BMW Partner.

WHEELS AND TYRES.

Discover even more with the new BMW Brochures app. Available now, for your smartphone and tablet.



■ 17" light alloy wheels V-spoke style 778 Reflex Silver, wheel size 7.5J x 17 with 225/50 R17 tyres.



□ 18" light alloy wheels V-spoke style 780 Bicolour Orbit Grey, gloss-lathed, wheel size 7.5J x 18 with 225/45 R18 tyres.



□ 18" light alloy wheels Double-spoke style 782 Bicolour Jet Black uni, glosslathed,wheel size 7.5J x 18 with 225/45 R18 tyres.



□ 18" M light alloy wheels Double-spoke style 848 M Bicolour Jet Block with mixed tyres, gloss-lathed, wheel size front 7.5J x 18 with 225/45 R18 tyres, wheel size rear 8.5J x 18 with 255/40 R18 tyres.^{1,2}



□ 19" light alloy wheels Y-spoke style 783 Bicolour Jet Black with mixed tyres and run-flat tyres, gloss-lathed, wheel size front 8J x 19 with 225/40 R19 tyres, wheel size rear 8.5J x 19 with 255/35 R19 tyres.



□ 19" M light alloy wheels
Double-spoke style 791 M Jet
Black uni with mixed tyres and
run-flat tyres, wheel size front
8J x 19 with 225/40 R19 tyres,
wheel size rear 8.5J x 19 with
255/35 R19 tyres.¹



 $\,\Box$ 19" M light alloy wheels Double-spoke style 792 M Bicolour Cerium Grey with mixed tyres and run-flat tyres, gloss-lathed, wheel size front 8J x 19 with 225/40 R19 tyres, wheel size rear 8.5J x 19 with 255/35 R19 tyres. 3



 $\scriptstyle\square$ 19" BMW Individual light alloy wheels Double-spoke style 793 I Bicolour Orbit Grey with mixed tyres and run-flat tyres, gloss-lathed, wheel size front 8J x 19 with 225/40 R19 tyres, wheel size rear 8.5J x 19 with 255/35 R19 tyres.



 $\ \square$ 19" M light alloy wheels Double-spoke style 797 M Bicolour Jet Black matt with mixed tyres and run-flat tyres, gloss-lathed, wheel size front 8J x 19 with 225/40 R19 tyres, wheel size rear 8.5J x 19 with 255/35 R19 tyres.\(\)

Only available for M440i xDrive and M Sport package. Available as standard for M440i xDrive and M Sport package.

The availability of some equipment features and functions depends on engine variants or additional options. The market and production availability may vary. You can find detailed information about terms, standard and optional equipment at **www.bmw.com** or at your BMW Partner.

ORIGINAL BMW ACCESSORIES.

■ Standard equipment

□ Optional equipment

o Accessories

Equipment 40 | 41



o Make a strong statement: the M Performance front splitter made of carbon fibre highlights the vehicle's masculine appearance in a highly exclusive manner. A unique motorsport look for anybody who refuses to compromise.




o The lockable BMW ski and snowboard carrier that can be extended on the sides provides secure hold for up to five pairs of skis or snowboards and makes it easier to load higher vehicles. It can be combined with any BMW roof rack and also holds ski poles.



o Gripping facts: Thanks to its Alcantara-lined grip area the M Performance steering wheel provides excellent feel and grip – for a sportier steering feel. Its distinctive design and centre band made of red leather underscore its motorsport style.



o Wireless charging, any time and anywhere: Thanks to the BMW wireless charging station universal the smartphone can be charged comfortably and efficiently without a cable in the vehicle. The mobile phone is saved in a stable and safe way. Especially smart: The integrated powerbank can be removed and enables wireless charging outside the vehicle.




o High-quality 20" M Performance forged wheels Y-spoke style 795 M in Jet Black matt. TPMS summer complete wheel set with run-flat tyres.



o High-quality 18" M Performance light alloy wheels Double-spoke style 796 M in Jet Black matt. TPMS summer complete wheel set with run-flat tyres.



o The M Performance side skirt extension made of carbon fibre visually lengthens the proportions of the vehicle, lending it an even more dynamic appearance.



o Precisely fitted protection against moisture and dirt in the front footwell. Featuring a black design with a stainless steel inlay, they perfectly complement the interior.

TECHNICAL DATA. Technical data 42 | 43

1600	1620	(1815)	1680 (1745)
2015	2030	(2245)	2095 (2165)
490	485	(505)	490 (495)
750	750	(750)	750 (750)
1600/1600	1600/1600	(1800/1800)	1600/1600 (1800/1800)
440	440	440	440
	2015 490 750 1600/1600	2015 2030 490 485 750 750 1600/1600 1600/1600	2015 2030 (2245) 490 485 (505) 750 750 (750) 1600/1600 1600/1600 (1800/1800)

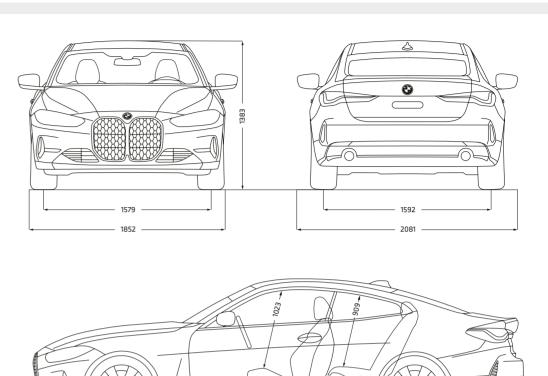
BMW TwinPower Turbo engine ³					
Cylinders/valves	-	4/4	4/4	6/4	4/4
Capacity	cm ³	1998	1998	2998	1995
Max. output/engine speed	kW (hp)/ rpm	135 (184)/5000–6500	190 (258)/5000–6500	275 (374)/5500–6500	140 (190)/4000
With mild hybrid technology	kW (hp)	-	-	+8 (11)	+8 (11)
Max. torque/engine speed	Nm/ rpm	300/1350-4000	400/1550-4400	500/1900-5000	400/1750-2500

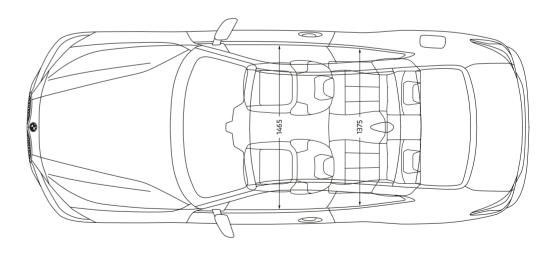
Power transmission					
Type of drive (xDrive)	-	Rear-wheel	Rear-wheel	(all-wheel)	Rear-wheel (all-wheel)
Standard transmission (xDrive)	-	8-speed Steptronic	8-speed Steptronic	(8-speed Steptronic Sport)	8-speed Steptronic (8-speed Steptronic)

Driving performance					
Top speed (xDrive)	km/h	240	250⁵	(250) ^s	240 (238)
Acceleration 0–100 km/h (xDrive)	S	7.5	5.8	(4.5)	7.1 (7.4)

Consumption ^{3, 4} – All engines conform to the EU6 standard						
Urban (xDrive)	I/100 km	6.6–7.2	7.3–7.7	(8.6–9.0)	4.5–4.9 (4.8–5.2)	
Extra-urban (xDrive)	I/100 km	4.6-5.0	4.8-5.3	(5.7–6.0)	3.6–3.9 (4.0–4.2)	
Combined (xDrive)	I/100 km	5.3-5.8	5.7–6.1	(6.8–7.1)	3.9-4.2 (4.3-4.6)	
Exhaust emissions standard (type-certified)	-	EU6d	EU6d	EU6d	EU6d	
Combined CO ₂ emissions (xDrive)	g/km	122–132	131–141	(155–163)	103–112 (112–121)	
Tank capacity, approx.	I	59	59	59	59	

Wheels/tyres				
Tyre size (xDrive)	225/50 R17 Y	225/50 R17 Y	(225/45 R18 Y, 255/40 R18 Y)	225/50 R17 Y (225/50 R17 Y)
Wheel size (xDrive)	7.5 J x 17	7.5 J x 17	(7.5 J x 18, 8.5 J x 18)	7.5 J x 17 (7.5 J x 17)
Material	Light alloy	Light alloy	Light alloy	Light alloy





All dimensions in the technical drawing are given in millimetres.

The dimensions for M440i xDrive may vary.

The figures for performance, fuel consumption and CO_2 emissions refer to vehicles with standard transmission.

- ¹ The EC unladen weight refers to a vehicle with standard equipment and does not include any optional extras. The unladen weight includes a 90% full tank and a driver weight of 75 kg. Optional equipment may affect the weight of the vehicle, the poyload and the top speed if the selected equipment has an impact on the vehicle's

- aerodynamics.

 2 The actual total weight of the trailer must not exceed the maximum trailer load, taking into account the maximum tow bar download.

 3 Performance data of petrol engines apply to vehicles using RON 98 fuel. Fuel consumption data apply to vehicles using reference fuels in accordance with EU Regulation 2007/715. Unleaded RON 91 and higher with a maximum ethanol content of 10% (E10) may also be used. BMW recommends RON 95 super unleaded petrol.

 4 The data for fuel consumption, CO₂ emissions and energy consumption are determined in accordance with the measurements processes as defined by European Regulation (EU) 2007/715 in the applicable version. Data refer to a vehicle with base-level equipment in Germany, and the ranges account for differences according to the selected wheel and tyre size and the optional equipment and may change during the configuration process. Figures have been determined on the basis of the new WLTP test cycle and have been converted back into NEDC figures for comparability. [For these vehicles, values other than those specified here may apply for the assessment of taxes and other vehicle-related charges that are (also) based on CO₂ emissions.]
- ⁵ Electronically limited.
- ⁶ This engine version is not available in all countries. For further information, please contact your local BMW Partner.







YOUR BMW BROCHURES APP.

DOWNLOAD NOW THE BMW BROCHURES APP FROM YOUR APP STORE AND DISCOVER DRIVING PLEASURE!

BMW M440i xDRIVE

BMW TwinPower Turbo 6-cylinder petrol engine, 275 kW (374 hp), 19" M light alloy wheels Double-spoke style 797 M Bicolour, exterior colour in Arctic Race Blue metallic, BMW Loserlight, Instrument panel in Sensatec, Sport seats in leather 'Vernasca' Cognac with decorative stitching, BMW Individual interior trim finishers Aluminium fabric high-gloss.

The models illustrated in this medium show the equipment and configuration options (standard and optional) for vehicles produced by BMW AG for the German market. Alterations in standard and optional equipment and the configurations available for the different models may occur after 04/29/2020, the editorial deadline for this medium, or according to the specific requirements of other markets. Your local BMW Partner is available to provide further details. Subject to change in design and equipment. Of course, each vehicle is designed for economical recycling after its long-running life. You can find more information regarding your end-of-life vehicle on our website **www.bmw.de/recycling**.

© BMW AG, Munich, Germany. Not to be reproduced wholly or in part without prior written permission of BMW AG, Munich.